

SG02S/D Series

2W DC/DC CONVERTER, SMD-Package, High isolation





















FEATURES

- Efficiency up to 75%
- SMD Package with Industry Standard Pinout
- UL/EN60601-1&EN60950-1 Safety Approval
- Isolation Voltage 4000 VDC
- Operating Temperature Range –25°C to +80°C
- Reflow Solder Temperature up to 245°C
- Reinforced Insulation rated for 300VAC Working Voltage
- Lead free, RoHs Compliant
- 3 Years Product Warranty

The SG02S/D series is miniature, SMD Package, isolated 2W DC/DC converters with 4,000VDC isolation .The SG02S/D series has industrial and medical safety approval. These isolated DC/DC converters are the latest offering from a world leader in power systems technology and manufacturing — Delta Electronics, Inc. With creative design technology and optimization of component placement, these converters possess outstanding electrical and thermal performance, as well as extremely high reliability under highly stressful operating conditions.

Model List									
Model	Input	Output	Output	Current	Input C	Current	Load	Max. capacitive	Efficiency
Number	Voltage	Voltage					Regulation	Load	(typ.)
	(Range)		Max.	Min.	@Max. Load	@No Load			@Max. Loa
	VDC	VDC	mA	mA	mA(typ.)	mA(typ.)	% (max.)	uF	%
SG02S0505A		5	400	8	606		12		66
SG02S0512A	5	12	165	3	600		10	330	66
SG02S0515A	(4.5 ~ 5.5)	15	133	2.5	605	90	10		66
SG02D0512A	(4.5 ~ 5.5)	±12	±83	±1.5	553		10	100*	72
SG02D0515A		±15	±66	±1	542		10	100	73
SG02S1205A		5	400	8	253		12		66
SG02S1212A	12	12	165	3	250		10	330	66
SG02S1215A	(10.8 ~ 13.2)	15	133	2.5	252	40	10		66
SG02D1212A	(10.6 % 13.2)	±12	±83	±1.5	224		10	100*	74
SG02D1215A		±15	±66	±1	220		10	100	75
SG02S2405A		5	400	8	126		12		66
SG02S2412A	24	12	165	3	125		10	330	66
SG02S2415A	(21.6 ~ 26.4)	15	133	2.5	126	30	10		66
SG02D2412A	(21.0 - 20.4)	±12	±83	±1.5	112		10	100*	74
SG02D2415A		±15	±66	±1	110		10	100	75

^{*} For each output

Input Characteristics							
Parameter	Model	Min.	Тур.	Max.	Unit		
	5V Input Models	4.5	5	5.5			
nput Voltage Range	12V Input Models	10.8	12	13.2			
	24V Input Models	21.6	24	26.4	VDC		
	5V Input Models	-0.7		9	VDC		
Input Surge Voltage (1 sec. max.)	12V Input Models	-0.7		18			
	24V Input Models	-0.7		30			
Reverse Polarity Input Current				0.3	Α		
Input Filter	All Models		Internal (Capacitor			
Internal Power Dissipation				650	mW		

E-mail: DCDC@delta.com.tw/dcdc
http://www.delta.com.tw/dcdc



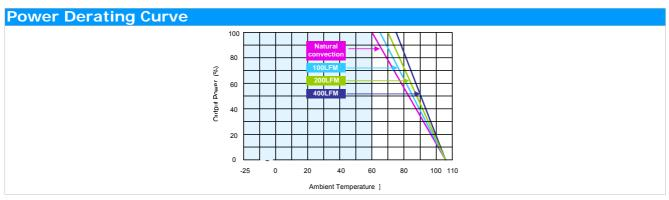
Output Characteristics							
Parameter	Conditions	Min.	Тур.	Max.	Unit		
Output Voltage Accuracy			±2.0	±4.0	%		
Output Voltage Balance	Dual Output, Balanced Loads		±0.1	±1.0	%		
Line Regulation	Vin=Min. to Max.		±1.2	±1.5	%		
Load Regulation	Io=20% to 100%	See Model Selection Guide					
Ripple & Noise (20MHz)			100	150	mV _{P-P}		
Ripple & Noise (20MHz)	Over Line, Load & Temp.			200	mV _{P-P}		
Ripple & Noise (20MHz)				15	mV rms		
Temperature Coefficient			±0.01	±0.02	%/°C		
Short Circuit Protection		0.5 Second Max.					

Parameter	Conditions	Min.	Typ.	Max.	Unit		
I/O Isolation Voltage (rated)	60 Seconds	4000			VACrms		
I/O Isolation Test Voltage	Flash tested for 1 Second	6000			V_{PK}		
Leakage Current	240VAC, 60Hz			2	uA		
I/O Isolation Resistance	500 VDC	10			GΩ		
I/O Isolation Capacitance	100KHz, 1V		15	20	pF		
	cUL/UL60950-1, CSA C22.2 No. 60950-1-03						
Safety Standards	UL60601-1,CSA C22.2 No.601-1						
	IEC/EN 60950-1, IEC/EN 60601-1						
	IEC60950-1 CB report, cUL/UL 60950-1 certificate						
Safety Approvals	UL606	01-1 UL certific	ate				

General Characteristics								
Parameter	Conditions	Min.	Тур.	Max.	Unit			
Switching Frequency		50	80	100	KHz			
MTBF (calculated)	MIL-HDBK-217F@25°C, Ground Benign	2,000,000			Hours			
Moisture Sensitivity Level (MSL) IPC/JEDEC J-STD-020D Level 2								

Recommended Input Fuse		
5V Input Models	12V Input Models	24V Input Models
1000mA Slow-Blow Type	500mA Slow-Blow Type	200mA Slow-Blow Type

Environmental Characteristics							
Parameter	Conditions	Min.	Max.	Unit			
Operating Temperature Range (with Derating)	Ambient	-25	+80	°C			
Case Temperature			+90	°C			
Storage Temperature Range		-50	+125	°C			
Humidity (non condensing)			95	% rel. H			
Cooling		Free-Air co	nvection				
Lead Temperature (1.5mm from case for 10Sec.)			260	°C			

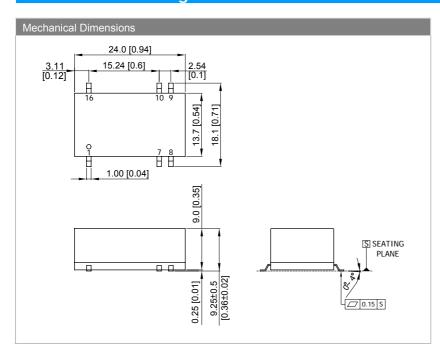


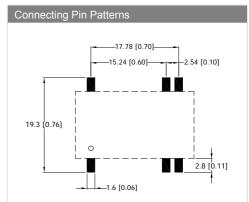


Notes

- 1 Specifications typical at Ta=+25°C, resistive load, nominal input voltage and rated output current unless otherwise noted.
- 2 Ripple & Noise measurement bandwidth is 0-20MHz.
- 3 These power converters require a minimum output loading to maintain specified regulation, operation under no-load conditions will not damage these modules; however they may not meet all specifications listed.
- 4 All DC/DC converters should be externally fused at the front end for protection.
- 5 That "natural convection" is about 20LFM but is not equal to still air (0 LFM).
- 6 Specifications subject to change without notice.
- 7 It is not recommended to use water-washing process on SMT units.

Mechancial Drawing





- ► All dimensions in mm (inches)
- ► Tolerance: X.X±0.25 (X.XX±0.01)

X.XX±0.13 (X.XXX±0.005)

► Pins ±0.05 (±0.002)

Pin Conne	Pin Connections						
Pin	Single Output	Dual Output					
1	-Vin	-Vin					
7	NC	NC					
8	NC	Common					
9	+Vout	+Vout					
10	-Vout	-Vout					
16	+Vin	+Vin					

NC:	No	Connection

Physical Outline						
Case Size	:	24.0x13.7x9.0mm (0.94x0.54x0.35 Inches)				
Case Material	:	Non-Conductive Black Plastic (flammability to UL 94V-0 rated)				
Weight	:	3.75g				



Part Numbering System							
S	G	02	s	05	05	Α	
Form factor	Family series	Watt	Number of Outputs	Input Voltage	Output Voltage	Option Code	
D-DIP	A~Z	01:1W	S - Single	03:3.3V	03:3.3V	A - Std. Functions	
P-SIP		02:2W	D- Dual	05: 5V	05: 5V		
S-SMD		03:3W		12:12V	12:12V		
		04:4W		24: 24V	15: 15V		
		06:6W		48:48V	24: 24V		

WARRANTY

Delta offers a three(3) years limited warranty. Complete warranty information is listed on our web site or is available upon request from Delta.

Information furnished by Delta is believed to be accurate and reliable. However, no responsibility is assumed by Delta for its use, nor for any infringements of patents or other rights of third parties, which may result from its use. No license is granted by implication or otherwise under any patent or patent rights of Delta. Delta reserves the right to revise these specifications at any time, without notice.